# Pediatric Audiology Best Practices, EHDI Compliance Monitoring and Partnership

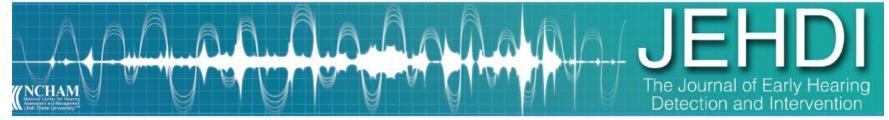
Shannon Wnek, Au.D., CCC-A EHDI Audiology and Compliance Coordinator

Stephanie Browning McVicar, Au.D., CCC-A
Early Hearing Detection and Intervention (EHDI) Programs Director



# Learning Objectives

- Describe one state's pediatric audiology best practices
- Identify ways to ameliorate compliance issues
- Discover ways to develop partnerships with pediatric audiologists



2019; 4(2): 1-44

### Year 2019 Position Statement: Principles and Guidelines for Early Hearing Detection and Intervention Programs

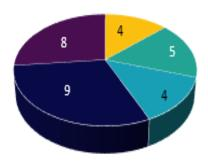
The Joint Committee on Infant Hearing

The JCIH 2019 Position Statement states, "Audiologic diagnosis of the infant is the sole purview of the audiologist with specific skills, knowledge, and access to all necessary equipment for infant and early childhood audiology diagnostic evaluations."

- Are best practices being followed?
- What are you going to do if they aren't?

## Review of EHDI Chats survey, n=19

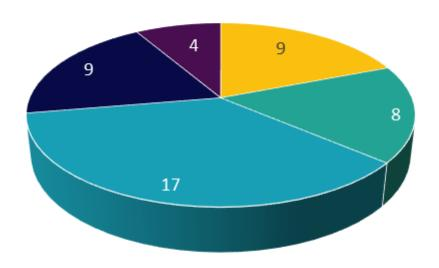
How do you know if the diagnosing audiologist has the "Skills, knowledge, and access to all necessary equipment for infant and early childhood audiology diagnostic evaluations"? (choose all that apply)



- Site visits (21%)
- EHDI certification required (21%)
- We don't know (42%)

- Word of Mouth / Community Feedback (26%)
- Reading their reports (47%)

# What Pediatric Audiology best practices does your state/territory use? (choose all that apply)



- AAA (47%)
- JCIH (89%)
- We don't publish or distribute any (21%)

- ASHA (42%)
- Our own State EHDI written best practices (47%)

# Utah EHDI has always had a protocol for NBHS and diagnostic testing.

- Records reviews and data analysis have revealed (and still do) the need for ongoing updates and education.
- How do we make ongoing improvements and obtain buy-in from stakeholders?



# **QUICK Overview of our best practice protocols**

1. Clinical History: NBHS, CMV testing, medical / NICU history, family history

### 2. Testing:

- a. Frequency-specific ABR, suprathreshold click
  - i. Bone-conduction, if elevated hearing levels found
- b. 1000 Hz tympanometry
- c. Otoacoustic emissions
- d. Ipsi acoustic reflexes, especially for ANSD rule-out

## **Overview of our best practice protocols**

#### 3. Recommendations / Referrals:

- a. If **typical hearing + risk factors**, follow-up at 9 months (every 3 months for CMV+) for behavioral testing, monitor speech and hearing development
- b. If **elevated hearing levels**:
  - i. Early Intervention/PIP specific instructions on how to make referral
  - ii. ENT (Hearing Assessment Clinic)
    - 1. Genetics
    - 2. Ophthalmology
  - iii. Family Support
  - iv. Repeat ABR scheduled

An example: Due to staffing

How do you get audiologists onboard who are from cha different hospitals and clinics, and therefore varying protocols and processes??

to

30

need further clarification in protocols

technology), regardless of risk factors. NICU patients were to be brought back (outpatient) for diagnostic audiology if failed screening.



# PAWG (Pediatric Audiology Working Group)

Meet quarterly, after NBHSAC

Open to any interested pediatric audiologist

- Diagnosing audiologists from Level III and IV NICUs
- Parent Infant Program
   Director (Early Intervention)
- EHDI Team

Later added 3 additional pediatric audiologists who frequently see families at the outpatient setting for confirmation ABRs, amplification, etc

### Utah EHDI NICU and High-Risk Infant Screening, Diagnostic & Follow-Up Recommended Protocol

While Utah EHDI acknowledges the barriers to meeting the  $\frac{1}{2}$ <sup>1</sup>-3-6 milestones, every effort should be made to meet these milestones when it is medically appropriate and complete a <u>baseline</u> comprehensive diagnostic hearing evaluation, ideally before discharge, after a failed NBHS with any of the risk factors listed in the protocol below and/or Appendix 1. The Joint Committee on Infant Hearing (JCIH) Risk Indicators are listed in Appendix 2.

For infants in the NICU, the screening and/or diagnostic protocols will vary based on the child's risk factor(s). The audiologist should use an individualized approach in determining each stage of the EHDI process. Some infants may only need a screening with follow-up "as concerns arise", while others may require an inpatient diagnostic evaluation with more frequent follow-up. The following table provides a recommended protocol:

#### A comprehensive diagnostic hearing evaluation should include:

- 1. Auditory Brainstem Response
  - Suprathreshold click
  - b. Frequency-specific (500, 1k, 2k, 4k) complete as much as possible
- Bone-conduction, as indicated
- 2. DPOAEs and/or TEOAEs (to assess outer hair cell function)
- Tympanometry (to determine middle ear function), as indicated
  - a. 1000 Hz (< 9 months adjusted age; 2019 JCIH Position Statement)
  - b. 226 Hz (> 9 months adjusted age)
- 4. Acoustic reflexes (helpful when ANSD is suspected, as they are expected to be absent [2019 JCIH)), as indicated
  - a. 1000 Hz (< 9 months adjusted age)</li>
  - b. 226 Hz (> 9 months adjusted age)

NOTE: Utah Administrative Code (UAC 26-10-6; Rule 398-2) requires all diagnostic reports to be sent to Utah EHDI within 7 days of the completed evaluation.

- Started with PAWG audiologists
  - Reviewed by additional NICU audiologists from Utah
  - Reviewed by 2 audiologists from different Children's Hospitals outside of Utah
  - Two pediatric ENTs
  - Pediatrician
  - Neonatologist
- Shared with audiology listserv (100+)

## **PAWG** started in order to develop NICU protocol

**Families can often receive conflicting information** about what they should be doing for follow-up, management, etc. PAWG wanted to minimize this as much as possible.

Increase communication and collaboration amongst EHDI providers in order to improve services for Utah's children who are deaf or hard of hearing and their families by providing guidelines, resources and resolution of State challenges.

**PAWG: Mission Statement** 



Best practice standards provide the framework of how to improve outcomes; however, from research to application, the course of action may be implemented differently amongst providers. This can cause frustration and confusion for families. The PAWG group is dedicated to reducing system challenges by leveraging the expertise of State EHDI, Pediatric Audiologists, and the Parent Infant Program.

## **PAWG: The WHY**



Risk Factor	Screening	Hearing	Follow-Up
	Procedure	Evaluation	Recommendations
Congenital Cytomegalovirus	None / complete diagnostic at IP	IP Diagnostic Eval	If Normal, F/U every 3 months until age 3; every 6 months until age 6; annually thereafter, sooner if concerns.



**Risk Factors** 

Craniofacial anomalies:					
Microtia / Cleft palate	AABR + OAE		If NS, F/U at 9 months for behavioral testing		
Ear tags, pits	AABR or OAE		If NS, F/U as concerns arise - medical home monitoring		
Atresia well-baby	None - Schedule OP diagnostic	Dx AC test for	Make "Confirmed Hearing Loss" referrals  If no medical or amplification		
Atresia NICU	None - Complete IP diagnostic	ear and BC for atretic ear	management recommended, follow-up with behavioral testing at 9 months		
Ototoxicity:					
Aminoglycosides >5 days	AABR + OAE		If NS, F/U at 9 months for behavioral testing (OAEs at a minimum)		


Through data analysis and provider expertise, a challenge will be reviewed and through team consensus, guidelines and/or resources will be created and then disseminated to all Utah EHDI stakeholders. Providing a unified and better understood EHDI process for stakeholders will ultimately reduce confusion and barriers in a diverse system of hearing healthcare and interventions.

## **PAWG: The HOW**



- A safe place to discuss **issues that are specific to our state**
- We can **brainstorm solutions** for issues that a particular program may be seeing
- **Network.** We refer to a lot of other audiologists and it a great place to get to know them, discuss how referrals will take place, etc.
- Another place to be educated. We have other professionals besides
   audiologists come and discuss issues or present on topics relevant to our
   needs (i.e. PIP, ENTs, etc).

## Why do you think PAWG is helpful?



# Why you need a robust infant diagnostic protocol for your State

# It takes ~17 years for research to be incorporated into routine clinical practice

New research is being published all the time, making it difficult for providers to stay up to date.



Westfall JM, Mold J, Fagnan L. Practice-Based Research—"Blue Highways" on the NIH Roadmap. *JAMA*. 2007;297(4):403–406. doi:10.1001/jama.297.4.403

Sometimes even CPGs have <u>too much</u> or <u>not enough</u> information. So what else can we do to support community stakeholders?

# Clinical Practice Guidelines (CPGs) <u>synthesize research into current</u> <u>recommendations</u> that should be incorporated into routine patient care

2019 Position Statement: Principles and Guidelines for Early Hearing Detection and Intervention Programs (jcih.org)

Clinical Guidance Document: Assessment of Hearing in Infants and Young Children (AAA, 2020)

#### Utah EHDI NICU and High-Risk Infant Screening, Diagnostic & Follow-Up Recommended Protocol

RATIONALE: The Utah Early Hearing Detection and Intervention (EHDI) Program adheres to the national EHDI '1-3-6' goals:

- all newborns receive a hearing screening before 1 month of age
- for infants that do not pass, complete a diagnostic hearing evaluation before 3 months
  of age
- for infants who are diagnosed as deaf or hard of hearing (DHH), enroll into early intervention services before 6 months of age

# State EHDI protocols can further synthesize and supplement CPGs

## WHAT INFORMATION DOES THE DEPARTMENT OF HEALTH NEED FROM THE AUDIOLOGIST?

In order for the Department of Health to assist the child, their family, and the audiologist, the following information is needed:

- The infant's current name (names can change after delivery)
- The caregivers' current contact information (sometimes even the family member who cares for the child has changed since delivery)
- Known risk factors
- The primary care provider (often this is not determined before discharge from the hospital)
- The child's hearing status per ear, based on Centers for Disease Control reporting requirements
  - Appointment date
  - Audiologist name
  - Audiology facility name and phone
  - Hearing confirmation
    - Within normal limits, hard of hearing/ deaf, not yet classified
  - Working diagnosis
    - Type: Transient conductive, permanent conductive, mixed, sensorineural, auditory neuropathy spectrum disorder (ANSD), not vet determined
    - Degree: Slight, mild, moderate, moderately severe, severe, profound, not yet determined
- · Test battery used for hearing confirmation
  - ABR, auditory steady state response (ASSR), OAE, tympanometry, acoustic reflex thresholds
- Recommendations
  - No further evaluation required, monitor for late onset, return for further evaluation

Guideline to reference state-specific needs (e.g., CMV testing and follow-up)

**Supporting document for diagnosing audiologists** when they're updating internal protocols ("This is what the state is requiring")

Helps with EHDI compliance Reference state mandate(s) for he

Reference state mandate(s) for hearing care within the protocol. ("It's not only best practice, but the law".)

Article highlights all information that should be reported to EHDI programs and why it's important.

(Sapp and Welsh; Audiology Today, Sep/Oct 2019)

# Guidelines, handouts, resources



- Screening
  - Hospital and OOHB screening protocols
  - Updated results forms
  - Risk factor 'crib cards' to provide to families if they've passed the screening when and where to get follow-up
- Diagnostic Assessment
  - Well-baby protocol
  - NICU and High-Risk protocol
  - Fluctuating Conductive guidelines
  - Tele-ABR services for families without insurance, in rural / frontier communities
- Early Intervention Referral process
  - Venn diagram of intersecting state agencies that serve infants and young children who are deaf or hard of hearing
  - Talking Points for Audiologists
  - Letter to PCP about importance of encouraging families to enroll in El
- Mental Health resources for families



#### **Important Steps for Your Baby's Hearing Health**

Language development starts at birth.

The sooner the better.
Meeting these timelines
are important steps you
can take for your baby.



#### Hearing Screening before 10 days of age

A failed hearing screening does not mean your baby has hearing loss, but further testing is needed.

#### CMV testing before 21 days of age



If your baby failed their hearing screening(s), they need testing for congenital cytomegalovirus (CMV). This testing is <u>time-sensitive</u>.

#### Diagnostic hearing evaluation before 3 months of age

Be sure to schedule your baby's hearing test with a pediatric audiologist who has experience testing infants.

#### Additional Audiology Follow-Up appointments may be necessary

Your baby may need more than one appointment to obtain a complete picture of their hearing. If there is any level of hearing loss, the audiologist will help you understand the different options available to help your child.

#### Enroll in Early Intervention <u>before 6 months of age</u>

If your baby has any level of hearing loss, it is important to start early intervention (EI) services as soon a possible. Providers will support your family's goals and your child's developmental needs.

#### **Utah Early Hearing Detection and Intervention (EHDI) Program**

audiology testing

family support at

ehdiparents@utah.gov

options

☐ Learn about communication

Contact the Utah Parent Center for

#### **CMV Testing** Screening before 3 Months of age before 10 days of age before 21 days of age 1st Screening: Congenital Cytomegalovirus (CMV) is Right Ear Left Ear a common virus, A CMV Pass infection during pregnancy may impact a child's Your baby should be screened development, including the before they leave the hospital. If brain, eyes, and ears. they were born at home, they It is a common cause of should be screened no later than hearing loss. Date: 5 days of age. If your baby fails the 2nd hearing screening (Or if Next 5 your baby fails a 1st screening after 14 days of identified with hearing loss: age), a CMV test should be Evaluation with ENT done as soon as possible. Your audiologist will need (Ear, Nose and Throat Doctor) If your baby failed the 1st to know these results. Learn about technology options screening, be sure to complete the (Hearing aids, cochlear implants, FM 2nd screening CMV testing is systems, etc.) 2nd Screening: time sensitive! Your baby may need additional

Testing is painless, A

saliva or urine sample

will be collected.

91% of women do not

know about CMV.

To learn more go to:

health.utah.gov/cmv

#### Diagnostic ABR Early Intervention

#### before 6 Months of age

The Utah Schools for the Deaf & the Blind

Parent Infant Program (PIP), empowers families as an unbiased guide to help the child reach their potential in language, social, emotional, and academic development. PIP services are free and



Steps for children	PIP will contact you once they receive
d codeb because I care	the referral from your audiologist

Enroll	in	PIP	services	as	soon	as
manalla			arrant dal	-		

Build your Team. There are a lot of
people to help your child along this
journey. PIP will help you reach goals and
doublenmental milestance for your child

#### Other Team Members:

#### Ophthalmologist (eye doctor).

Children with hearing loss are at higher risk for vision problems

Genetics evaluation. This can help find the cause of a hearing loss and if there are risks for other health problems

Other Medical Specialists as needed

8.10.22

Right Ear Left Ear

Pass



Your Baby's Hearing Needs

**TRISOMY 21** 



#### All Babies with Down Syndrome are higher risk for hearing loss.

Those who pass the newborn hearing screening should have their hearing tested again at **6 months of age** by an audiologist with expertise in testing infants and young children.

- If there are no concerns after appointment, your baby's hearing should be tested every 6 months until normal hearing is confirmed in both ears. If there are concerns, your baby will be referred for appropriate follow-up.
- Once normal hearing is confirmed in both ears, your child should continue to receive a hearing test every year.
- Continue to monitor your baby's hearing behaviors using speech and hearing milestones and at regular checkups with your baby's doctor. Your pediatrician will help you monitor the milestones.

#### **How Does Your Child Hear and Talk?**

asha.org/public/speech/development/chart/



#### Find a Pediatric Audiologist

https://arcg.is/n4HmC





Your Baby's Hearing Needs

**Cleft Palate** 



**Cleft palate** is when a baby is born with a gap in the roof of the mouth. Babies with cleft palate are **higher risk for hearing loss.** 

- If your baby passes their newborn hearing screening they should have their hearing tested again at 9 months of age.
- If your baby fails their newborn hearing screening, they should return for a follow-up rescreen.
- If your baby does not pass the rescreen they need a diagnostic evaluation with a pediatric audiologist before 1 month of age.
- Your pediatrician will monitor for **middle ear fluid** as this can be common in babies with cleft palate and could cause a temporary change in hearing.
- Continue to monitor your baby's hearing behaviors using speech and hearing milestones (QR code). Your baby's pediatrician can help you monitor them at regular checkups

#### **How Does Your Child Hear and Talk?**

asha.org/public/speech/development/chart/



#### **Find a Pediatric Audiologist**

https://arcg.is/n4HmC





Infant Diagnostic & Early Intervention Referral Process Infant Fails IP & OP Hearing Screening UDOH CMV & Diagnostic ABR Orders

CMV Testing\* Diagnostic ABR Parent-Infant-Program (PIP) / EI

**Normal Hearing** 



Results to Parents, PCP, EHDI

\*CMV Testing also required if 1st failed hearing screening is > 14 days of age



Utah Department of
Health & Human Services
Family Health

**Undetermined** 



Results to Parents, PCP, EHDI



Refer to USDB-PIP & EHDI Parent Consultant



Schedule F/U Diagnostic ABR **Fluctuating Conductive** 



Results to Parents, PCP, EHDI



Schedule F/U Dx ABR in 4-6 weeks



If you can't confirm hearing status, refer to:

USDB-PIP by 4 months of age & ENT Referral

Confirmed D/HH



Results to Parents, PCP, EHDI

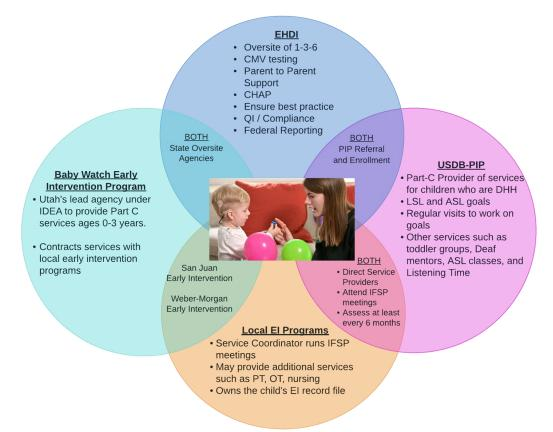
Parent Notebook



Referral to USDB-PIP & EHDI Parent
Consultant < 48 hours
deafpipreferral@usdb.org
ehdiparents@utah.gov

Referral: ENT, Genetics, Ophthalmology

Schedule F/U Dx ABR



Educate stakeholders on the differences between agencies that all serve DHH children and their families



#### A GUIDE FOR YOUR BABY'S CONDUCTIVE HEARING LOSS

Your baby has a conductive hearing loss which may be caused by fluid behind their eardrum(s). This can go away in a few weeks or may be long-term, needing medical treatment. Sometimes permanent hearing loss can be masked by the fluid, so it is important to follow each step of the guide below.



Your audiologist will make a referral to the USDB Parent Infant Program for early intervention (EI) services. These services can help your baby avoid language delays. Someone from PIP will contact you.

If these ABR results are within normal limits, you can stop further follow-up appointments. See Normal Hearing below.

2nd Diagnostic ABR Complete by 2 months of age

IMPORTANT! Attend 2nd appointment with pediatric audiologist to make sure your baby hears all sounds. Attend the ENT appointment that will determine how to manage the fluid.

Medical Evaluation Complete by 3 months of age

> IMPORTANT! Schedule your baby's audiology follow-up appointment for 4 weeks after the ENT appointment.



2/15/21

Be sure to complete

CMV testing if you

haven't already


NORMAL Hearing: Continue to monitor speech and hearing development. Contact your baby's doctor if any concerns arise.

**PERMANENT Hearing** Loss: Continue Audiology, PIP and EI services

Audiology Follow-Up Complete before 6 months of age

IMPORTANT! Sometimes after the fluid is gone, a permanent hearing loss is identified. Be sure to attend this appointment.





Keep your Clinic and appointment information below in case you have questions or need to reschedule.

Hearing loss is one of the most common birth conditions, occuring in 1 out of 300 babies. The first months and years of life are a critical period for brain development, including speech and language skills, social and emotional development, and academic success. Early identification of hearing loss and appropriate intervention ensures a child will have the opportunity to reach their maximum potential.

Audiology Clinic*:		2nd Diagnostic ABR Appointment:	1
	CALENDAR		
ENT Clinic:		Follow-up ENT Appointment:	
		Follow-up Audiology Appointment:	No.

\*If you need help finding a Pediatric Audiologist in your area, use the QR Code or go to https://arcg.is/n4HmC for an interactive map.

#### Preparing for your next Diagnostic ABR Appointment

- Bring your baby hungry and tired. Plan on feeding your baby after your appointment has started -- This will help your baby sleep during the test
- ► Bring any items that will help your baby be comfortable and relaxed, such as blankets, pacifiers, Boppy, car seat, etc.
- If your baby is sick, please call to reschedule your appointment.

#### SPEECH AND HEARING MILESTONES CHECKLIST

Monitor your baby's speech and hearing development. If you become concerned about their development, speak with your primary care provider, or contact your local early intervention program for a free developmental evaluation. You can find your local program at utahbabywatch.org or call 801-273-2900.

#### 3 Months

- Reacts to loud sounds
- Quiets or smiles when spoken to
- Coos and goos
- Has different cries for different needs

#### 6 Months

- Responds to tone of voice
- Pays attention to music
- Turns to find voices Babbles different sounds including p, b, m

- Turns when you call their name
- Imitating speech sounds

7 - 12 Months

- Combines two syllables like mama, bibi, dada
- Understands "no" and "bye-bye"
- Turns to soft sounds
- Enjoys playing peek-a-boo and pat-a-cake
- Understands simple phrases, such as "Come here" and "Want more?
- Listens to songs and stories for a short time

- 12 24 Months
- Responds to simple requests like "Where's your shoe?" and "Roll the ball"
- Points to pictures in a book when named
- Asks one- or two-word questions, such as "Where kitty?" and "What's that?"
- Puts two words together such as "more cookie"
- Use at least 10 words by 18 months and 100 words by 24 months













CMV - Cytomegalovirus PIP - Parent Infant Program

Your Baby's Hearing

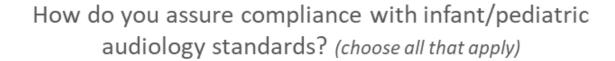
FI - Farly Intervention USDR - Litah Schools for the Deaf & the Rlind

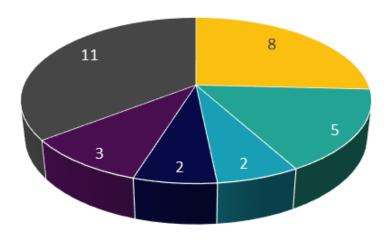
# Get everyone on the same page.

Once the expectations have been clearly established from State EHDI, the compliance becomes NOT EASY, but EASIER

- Audiologists need to know WHAT we need and HOW to do it
  - Comprehensive testing
  - Consistent messaging to improve follow-up and early intervention enrollment
  - Reporting diagnostic results

It's our job to provide the tools and educate them.





Someone reviews the dx audio reports (42%)
 Use of EHDI report cards (26%)

Not sure that we do anything (11%)

- = 0.00 01 21101110 0110 0110 0110 1210
- Know which audiologists are good or not (16%) Other (58%)

"We have been advised by legal that 'We're not the EHDI police'. We can

Trust that the evals are accurate (11%)

"It's believed to be under their license and ethics."

# What do you do if a diagnosing audiologist isn't following evidence-based best practices? (choose all that apply)



- This has never come up (16%)
- Don't really do anything (11%)
- Call them (47%)
- Email them (42%)
- Counsel them on best practices (63%)
- Provide mentorship or mentoring opportunities (42%)
- Advise them not to see infants (21%)
- Prohibit them from seeing infants or doing dx ABRs (5%)
- Tell people not to refer to them (5%)

# If you reach out to audiologists that are not in compliance with best practice standards, what do you say?

#### Educate on recommended best practices and share the audiologist toolkit.

It was a very painful conversation as the audiologist did not seem to be aware of the JCIH statement and did not seem to have even basic OAE equipment. The audiologist stopped responding to me after two calls. But the birthing facility no longer refers to that clinic.

It depends on the situation. We generally reflect on comments by parents/providers (usually early intervention providers) who have raised concerns.

We try to use data when possible and frame the conversation as a learning opportunity and offer further training and mentoring.

The EHDI Coordinator does not do this, the State EHDI Audiologist contacts audiologists whose submitted test results are not in line with national standards. **Conversations include requests for additional information as to why ear specific information was unable to be obtained. In addition, audiologists are provided with documentation from State regulations, JCIH, ASHA, and AAA that highlight the area of concern.** 

# If you reach out to audiologists that are not in compliance with best practice standards, what do you say?

None of the EHDI staff are audiologists, so we approach it as trying to better understand the 'why' of their testing. If there are differing diagnoses at 2 centers, we get permission from the family and ask the audiologists to meet and discuss.

Offer to review state mandates on EHDI, reporting requirements, EHDI Policy and procedure manual, in services, overviews, mentoring with local / state audiologists.

We share JCIH and pull out citations specific to the problem area; we also share the NHSTC (free CEUs) - it is for screening but it helps to round out their knowledge

# If you reach out to audiologists that are not in compliance with best practice standards, what do you say?

Reference protocols

It honestly depends on the relationship we (EHDI program audiologists) already have with the audiologist/practice.

We typically try to phrase it in the terms of JCIH recommendations, state law, or share research.

I would report them to State Dept of Healthcare Services.

We advise them on best practices according to ASHA and our policies.

Depends on the issue, if it is repeat or enopening to the conversation, or a delay ir or mentorship.

a conflict between results that acts as an to answer any questions or offer you training

## **Basic compliance**

- Provide their diagnostic report along with your question
  - I try to give the benefit of the doubt
  - "I noticed this tympanogram says 226 Hz, but it was 1000 Hz, correct?"
- Not enough / no clinical history
  - "We've started to ask audiologists to document CMV testing results in their reports" — that's been an expectation for years, but it's a non-confrontational way to say that's the expectation for them too.
- Share state protocols, JCIH, AAA guidelines with email
- In addition to best-practices, <u>peer pressure works</u>
  - "This is the process we all agreed upon in our PAWG meeting"
  - "This is what \_\_\_\_ clinic is doing"

## When change hasn't happened:

- Contact their manager with examples or data
- Give the clinic a specific problem, and "is there anyway this process can be changed?"
  - Hospital was scheduling out far for infant diagnostic ABRs
    - We brought the issue up with PAWG and others verified they were experiencing the same issue
    - Reviewed ramifications later 1-3-6 milestones, impacts fitting timelines and therefore access to communication
  - Practice has recently opened up special appointment slots for NBHS diagnostic evaluations, with the goal of appointments within two weeks

## When change STILL hasn't happened:

- Contact the compliance department with your concerns. You will get a real quick response!
  - By this time, you have plenty of documentation of your requests, shared resources, etc.
  - Most of the time people will apologize for being slow to respond or change
  - Sometimes the compliance dept just forwards your email and that's enough for the employee to jump
  - Sometimes it takes a formal QI action plan
- Most of the time this isn't necessary



# **ENT Clinic (few infant patients)**

- Full-term, out of hospital birth, no risk factors
- Per mom: Midwife screened for ~45 minutes, passed one ear, failed in the other ear. Had already failed first screening.
- ENT AuD results and recommendations: OAEs fail bilat; Tymps 'peaked' normal (sleeping baby; good fit). Can complete ABR or repeat OAEs in 1 month, before referring to pediatric audiologist. Mom chose the one month follow-up with OAEs (would have been the 4th screening).

#### **EHDI email:**

Audiology Coordinator: I wanted to let you know that we referred this family for a diagnostic ABR. I believe they're scheduled for this eval on \*-\*\*-2022. The reason that we moved forward with this was that the baby had already **failed several OAEs** prior to seeing you. **What made us concerned was** the normal tymps and absent OAEs.

getting famili

Protocol share Ultimately it ended with asking if we could baby; however provide an 'EHDI 101' training, and did so about 2-3 weeks later with three audiologists.

screened this e lead in

It looks like you would have referred to \_\_\_\_\_ for the diagnostic ABR, which is great. If this scenario were to happen again, we would ask you to discuss with the family the need for diagnostic ABR right away and encourage them to complete the CMV testing at their local hospital outpatient lab.

I hope you're okay with my sharing this with you. It's truly just an opportunity to share the infant pediatric diagnostic process in Utah.

# Failed NBHS.

# Diagnostic eval: tymps and OAEs

- "ABR equipment not working"
- "I receive so many emails..."
- "Difficulty getting baby to sleep"

Reviewed protocol and offered to review waveforms with them

Audiologist called the following week to state they were **not comfortable completing diagnostic ABRs** and would refer infants to pediatric audiologist

Initial Screening	Follow-up Screening
Technology: TEOAE DPOAE	
Date of Testing: 9/29/2020	
Screening Results:	
Right Ear: PASSREFER Le	eft Ear: PASS REFER
Recommendations: Return PON	
Referred to: N/A	Date:

## "Rescreening" without a clinical history

Oh, perfect! I wanted to follow-up with you about some results we received yesterday about this baby (attached). Thank you for sending them! Be sure to do a good clinical history on any baby coming from -- this particular baby has a myelomeningocele with very abnormal ABR because of it. They definitely needed a 2nd diagnostic ABR to determine the baby's hearing. I contacted audiology to reach out to this family since they know the clinical history, but I just wanted to let you know. Sometimes parents aren't always forthcoming about what diagnoses their baby has, so we have to do our job in asking what their prenatal and birth history, any medical diagnoses, etc.

Thanks,

Shannon

I always try to give them an "out", so that they can still learn but not get caught up in being defensive. Our goal is to educate people without making them feel bad. Establish partnerships where you can ask questions and have an open dialogue. Never burn bridges.

Provide state-specific expectations with best practice guidelines; Educate, educate! (did I say educate?); Create partnerships and open dialogues; Group consensus is powerful; Having best practice documents for your state are totally worth the time and effort; Continuous followup is necessary; You got this!

## **In Summary**



# Thank you!

Stephanie Browning McVicar, AuD, CCC-A smcvicar@utah.gov

Shannon Wnek, AuD, CCC-A swnek@utah.gov

